

Army Public School, Kirkee Grade: IV Holiday Homework - Interdisciplinary Project (Academic Year 2023-24)



*Listening- Search and enjoy the movie "Heroes of the City" from Google. *Speaking and Reading Skill : Read any book of your choice and make a video explaining what you learnt from that book.

*Writing - Write a paragraph on the topic "My Favourite City" and stick pictures of important monuments/buildings in that city.

*Vocabulary – Pick out the new words from L-1 and Poem- 'Where go The Boats?

Draw "My Garden of New Words" in the Note Book.(any 15)



विषय – हिन्दी मेरा शहर 1. अपने शहर के किसी स्थान की यात्रा के खट्टे-मीठे अनुभवों को याद करते हुए एक A4 शीट पर लेख लिखिए (80-100 शब्दों में) | चित्रों का प्रयोग भी किया जा सकता है | 2. अपने शहर के किसी भी चार इमारतों के बारे में जानकारी चित्रों का उपयोग करके A4 शीट पर उनके बारे में लिखें | 3. आपके शहर में मनाए जाने वाले मुख्य त्योहारों के बारे में इंटरनेट से तथा अपने माता-पिता से जानिए ।

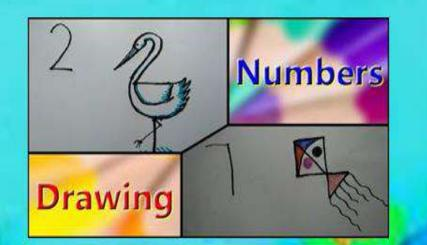
Security includes a first state of the second secon





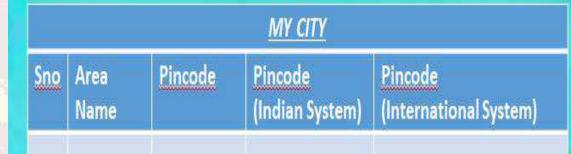
DRAWING WITH DIGITS

<u>Step 1</u>: Take few coloured sheets. Write the correct formation of all the digits.
<u>Step 2</u>: Be creative to turn each digit from 1 to 9 into any object.



CITY CALCULATION


• <u>Step 1</u> : Explore the <u>pincode</u> of **five** major areas of your city. Fill the above data in a table " My City", made on a ruled sheet.



- <u>Step 2</u>: Put commas and write number names of the <u>pincode</u> as per Indian and International place value system.
- Step 3: Arrange the areas in increasing order of pincode.

SHAPE PLAY

- Step 1: Take several coloured papers.
- <u>Step 2</u>: Integrate your mathematical skill with art. Create faces of various cartoon characters with the basic shapes of Maths.
- Step 3: Paste your cartoon faces on another colored sheet.





FUN WITH NUMBERS

- Step 1 : Create a DIY model of Abacus for 6-digit number.
- Step 2 : Practice the representation of any ten numbers on it.



NOTE : Put all the Summer Activities of Mathematics in a folder.


•History of your city: Language spoken, when was it formed, who ruled it?

•Art and Craft: Study about the famous art and craft of your city.

•Heritage spots : Identify the various Heritage Spots in your city. Collect pictures of the various Heritage spots and make a collage of it .

•Wildlife sanctuaries : Explore some of the wildlife sanctuaries near your city which one must visit to enjoy a great time away from the hustle bustle amid the greenery and wildlife.

• Make a poster on wildlife conservation . (A 4 size sheet)





•Cuisine : Allow yourself to explore the kitchen, grab the chopping board and unleash the chef in you who is promoting the regional cuisine of your city.

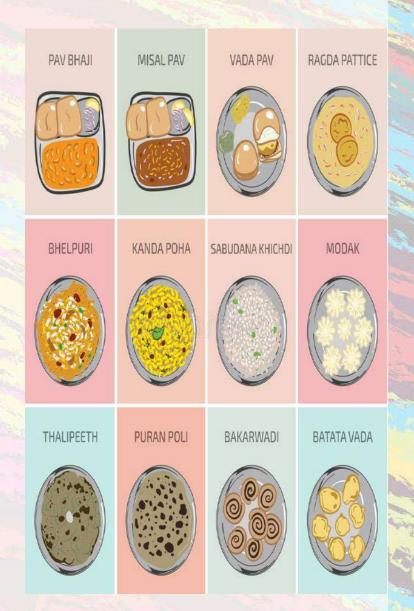
Do as instructed-

1. Choose any one vegetarian dish from your state.

2. Search for its recipe.

3.Collect all the ingredients and under the supervision of an elder family member, cook the dish.

- 4. Make a video of your experiential learning.5.Keep giving instructions and entertain your viewers like a professional chef .
- 6.You can do the recording of smaller parts and later on edit in one video via video making apps.





*Make a collage of :

"Parts inside the System Unit "

Resources - Newspaper, Magazine or

Internet (in your computer notebook).

PHYSICAL EDUCATION



1) Slow Jogging	= 2 Min
2) Warmup Exercise	= 2 Min
3) Fast Running	= 2 Min
4) Skipping	=2 Min
5) Cycling	= 5 Min
6) Stretching Exercise	= 2 Min
7) Sun-Salutation	= 3Min
8) Shuttle Runs	= 2 Min
9) Pranayama- (Shitli) with tongue	e = 3 Min
10) Standing Asana –Tada asana	= 2 Min
11) Sitting Asana –Padma asana	= 2 Min

DO THESE EXCERSICES EVERYDAY. STAY FIT SATY HEALTHY.







Listen & learn the song: MILE SUR MERA TUMHARA Learn the PRAYERS, PLEDGE, AWES SONG & NATIONAL ANTHEM.

DANCE LEARN THE FOLK DANCE OF YOUR STAT





- See, observe, draw and color-
- Draw any One
- Use any medium



